

1000

SPECIFICATIONS

Electrical Ratings	5A @ 120VAC, 28VDC; 2A @ 250VAC	
	See Contact Options	
Electrical Life	30,000 cycles typical	
Contact Resistance	< 10 m Ω max initial @ 2-4VDC, 100mA	
Dielectric Strength	1500Vrms min	
Insulation Resistance	> 100MΩ min	
Operating Temperature	-40°C to 85°C	
Storage Temperature	-40°C to 85°C	



MATERIALS ← RoHS COMPLIANT

Actuator	6/6 Nylon
Housing	DAP – Diallyl Phthalate
Cover	Stainless Steel
Contacts	Copper Alloy, Silver Plated
Terminals	Brass, Silver Plated

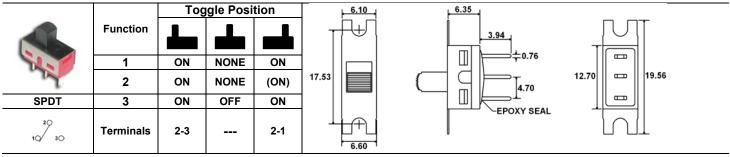
ORDERING INFORMATION

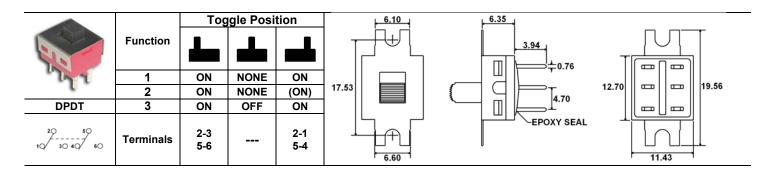
Series:	1	2	03	A1	В	С	E	В
1								
Number of Poles:								
1 = SPDT								
2 = DPDT								
Switch Function:								
01 = ON-NONE-ON								
02 = ON-NONE-(ON)								
03 = ON-OFF-ON								
Actuator:								
A1 = 5.08mm								
A2 = 7.24mm								
A3 = 9.40mm								
A4 = 3.60mm								
A7 = 12.32mm			DDDT					
	availab	le with	DPDT					
Terminals:								
B = Solder Lug C = PC Pin								
D = Quick Connect								
H = Horizontal Mount,	Diaht A	nalo D	C Din					
V = Vertical Mount, Rig								
S20 = PC Pin with Su			-111					
Contacts:	PPOILP	acket						
Q = Silver Plated								
R = Gold Plated								
G = Gold over Silver P	lated							
Epoxy Seal:	alcu							
E = Epoxy Seal								
Mounting Style:								
A = No Mounting Ears								
B = With Mounting Ear								
······································	-							

c Sus - E222871



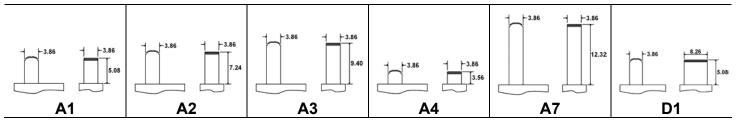
SWITCH FUNCTION



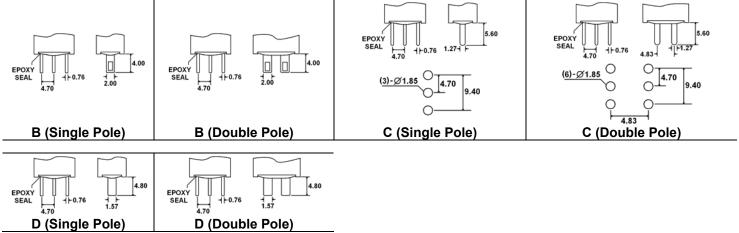


ACTUATOR OPTIONS

** Actuator lengths shown with B, C, D, or S20 Terminals, subtract 0.36mm for H or V terminals.

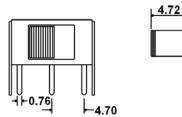


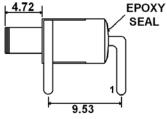
TERMINAL OPTIONS

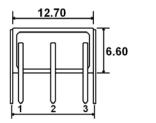


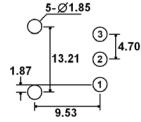


TERMINAL OPTIONS

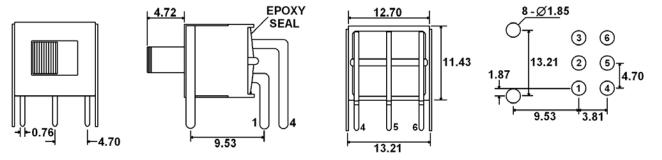




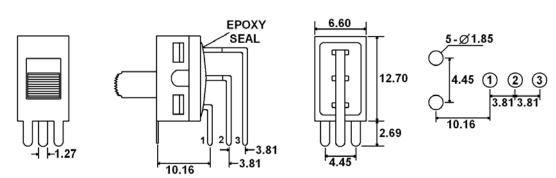




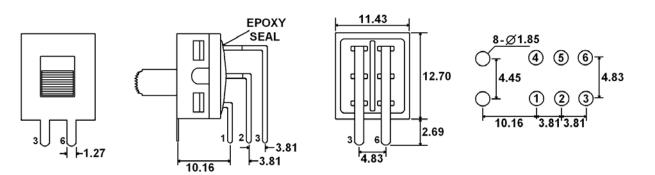
H = Horizontal Mount, Right Angle PC Pins (Single Pole)



H = Horizontal Mount, Right Angle PC Pins (Double Pole)



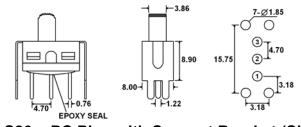
V = Vertical Mount, Right Angle PC Pins (Single Pole)



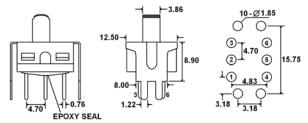
V = Vertical Mount, Right Angle PC Pins (Double Pole)



TERMINAL OPTIONS



S20 = PC Pins with Support Bracket (Single Pole)



S20 = PC Pins with Support Bracket (Double Pole)

CONTACT OPTIONS

Designator	Contact Material	Terminal Material	Electrical Ratings
Q	Silver Plating	Silver Plating	5A @ 120VAC, 28VDC; 2A @ 250VAC
R	Gold over Nickel Plating	Gold over Nickel Plating	.4 VA max @ 20VAC or VAC max
G	Gold over Silver Plating	Gold over Silver Plating	.4 VA max @ 20VAC or VAC max or 5A @ 120VAC, 28VDC; 2A @ 250VAC

MOUNTING OPTIONS

